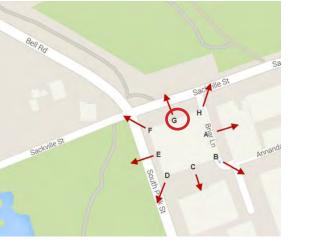


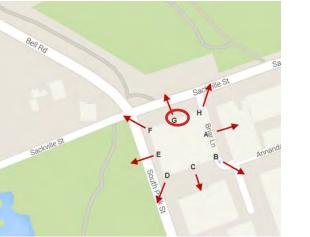
Approximate view of units in this location of the building. Noted as Position G. 1 metre above existing roof level.





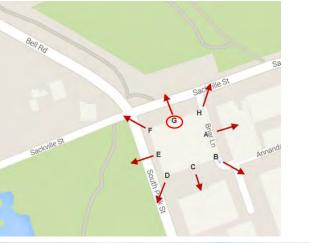
Approximate view of units in this location of the building. Noted as Position G. 7 metres above existing roof level.





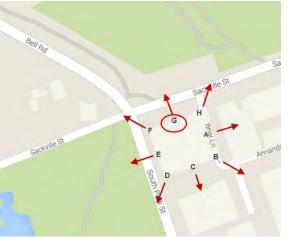
Approximate view of units in this location of the building. Noted as Position G. 13 metres above existing roof level.





Approximate view of units in this location of the building. Noted as Position G. 20 metres above existing roof level.





Approximate view of units in this location of the building. Noted as Position G 26 metres above existing roof level.

